## OW BACK WORK PLATFORM, WP-3636 ANY ADDITIONS, DELETIONS, OR OMISSIONS MUST ALL GRAPHICS PROVIDED ARE

APPROXIMATE WEIGHT IS: 197.82 lbs.

23 3/8"

3 7/8"

**ALL SPECIAL UNITS** 

Date:

P.O.#

Χ

Χ

Χ

FILE NAME:

14-007-001

W.O.#

SALES:

SCALE: 1:20

QUOTE #

Χ

36 1/16"

CENTER OF **GRAVITY** 

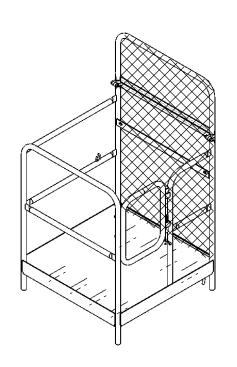
13 1/2"

8/31/06

38 5/8

BE CORRECTED ON THIS DRAWING AS THIS DRAWING WILL BE CONSIDERED ALL INCLUSIVE \*\*\*

ALL GRAPHICS PROVIDED ARE FOR REFERENCE ONLY. IF CERTAIN DIMENSIONS ARE CRITICAL PLEASE VERIFY THOSE DIMENSIONS WITH YOUR SALESPERSON



3D VIEW SHOWN FOR REFERENCE ONLY

## STANDARD FEATURES

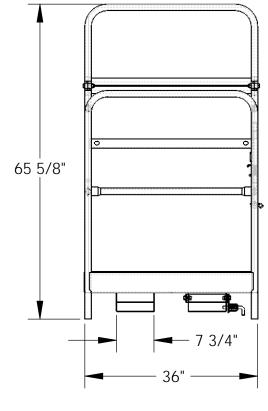
**MODEL NUMBER IS WP-3636 OVERALL WIDTH IS 36"** USABLE WIDTH IS 34 9/16" **OVERALL LENGTH IS 38 5/8" USABLE LENGTH IS 33 3/8" OVERALL HEIGHT IS 65 5/8"** CAPACITY 1,000 LBS **USABLE FORK POCKET HEIGHTS:** 3 7/8" REAR, 1 7/8" FRONT USABLE FORK POCKET WIDTH: 7 3/4"

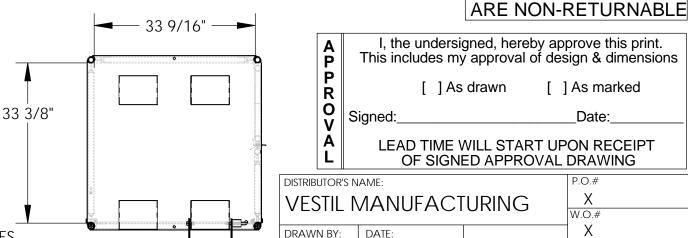
## SPECIAL FEATURES

**NONE** 

**NEVER EXCEED LOAD CENTER RATING** PER FORK TRUCK MANUFACTURER'S GUIDLINES. DO NOT USE THIS FORK TRUCK ATTACHMENT IF LOAD WILL EXCEED FORK TRUCK MANUFACTURER'S LOAD CENTER RATING.

EFFECTIVE THICKNESS: LESS THAN 1"





C. WOLF

REFERENCE:

1 7/8"